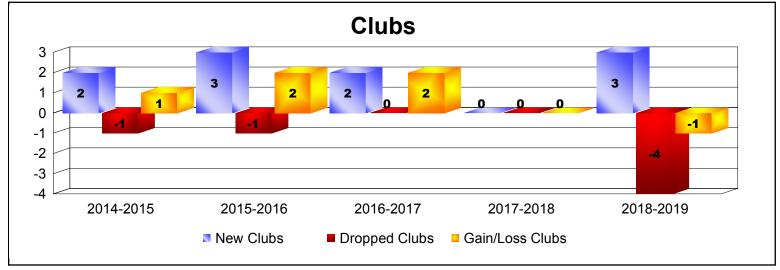
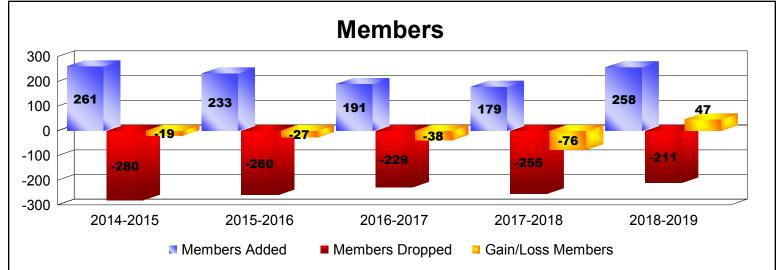
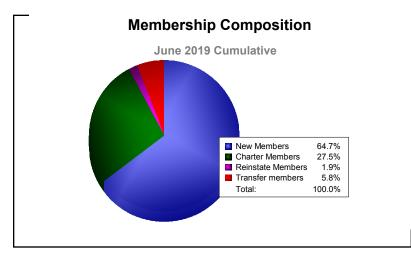
District 118 U

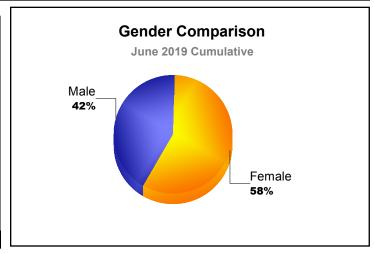
As of June 2019 Cumulative

Year	New Clubs	Dropped Clubs	Gain/ Loss Clubs	New Members	Charter Members	Reinstate Members	Transfer Members	Total Member Added	Total Members Dropped	Gain/ Loss Members
2014-2015	2	-1	1	180	74	6	1	261	-280	-19
2015-2016	3	-1	2	144	76	5	8	233	-260	-27
2016-2017	2	0	2	126	54	6	5	191	-229	-38
2017-2018	0	0	0	134	12	13	20	179	-255	-76
2018-2019	3	-4	-1	167	71	5	15	258	-211	47
Average	2	-1	1	150	57	7	10	224	-247	-23









MBR0065 Page 1 of 1 10/3/2019 3:08:27PM